

EGPG BUDGET



GAUTENG MEC FOR FINANCE, JACOB MAMABOLO TABLED THE PROVINCIAL BUDGET ON 5 MARCH 2024.

he 2024/25 budget marks the last step and affords an opportunity for the 6th Administration to consolidate its resources in an effort to achieve the aspirations as determined at the beginning of the term. In 2019, the economy of Gauteng was on fast-paced growth trajectory, but exogenous global factors halted and slowed down the key pillars of the economy. The emergence of COVID-19 pandemic, in addition to the conflict between Russia and Ukraine, brought all economies to their knees. Provincial resources were redirected in the 2020/21 to 2022/23 financial years towards fighting the pandemic, and the battle was won. The 2024/25 budget is an instrument that is geared towards expansionary and heightening the impact of government policies and programmes. This budget outlines key government programmes and further that lays the foundation for the 7th Administration.

The Gauteng Government continues with its resilient, responsive policies and have managed to withstand the strong socio-economic pressures and effects from all persistent global and domestic risks. Despite significant budget cuts made to the provincial equitable share

baseline budgets of government, and their relative impact on Gauteng's expansionary fiscal policy stance, provincial government departments and entities have reprioritised their budgets towards high-impact elevated provincial priorities. Resources allocated through this budget will realise the following:

- · Fighting crime, lawlessness, and corruption,
- Accelerating the recovery of the Gauteng economy,
- · Building the capacity of the provincial government,
- Improving the lives of people in Townships, Informal Settlements and Hostels, and
- Fine-tuning the communication capabilities of government with the public.

In order to protect the budget for the provision of social services and committing to growing the economy of the Gauteng, this budget has made the following additional allocations in the 2024/25 financial year:

Health and Education will receive R6.2 billion for

improvement of conditions of service.

- R300 million is provided to the Department of Health to cater for payment of medico-legal to avoid disinvesting from healthcare services.
- R242 million is added to the Department of Education for the employment of youth that will enable them to acquire various skills in the sector.
- R430 million is made available to contribute to sustainable energy supply in the province.

This booklet provides a pictorial and aerial view of how the provincial 2024/25 financial year's expenditure and revenue budget has been distributed. A total of R165.8 billion is allocated to all Gauteng Provincial Government departments with the Departments of Health and Education and Health respectively taking the lion's share (R130 billion or 79%) of the total provincial budget. The economic sector departments will receive a sum of R22 billion to continue growing the economy of Gauteng. This budget demonstrates GPG's commitment to protect the fundamentals and core mandate of the province. ■



Access to Information

Visit our website at: www.gauteng.gov.za

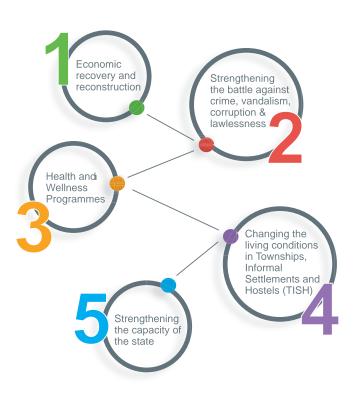
Comments on the budget are welcome and can be forwarded to: Head of Department

Head of Department Gauteng Provincial Treasury Marshalltown Private Bag X12 Johannesburg 2107

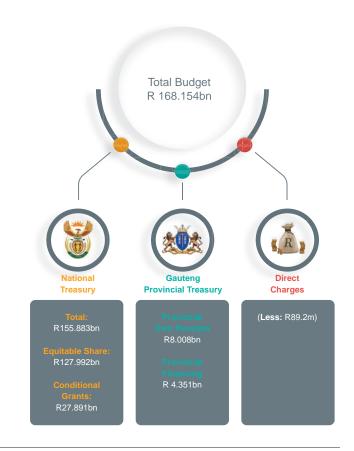
Telephone number: 011 227 9000



Elevated Priorities



Sources of Our Budget



Own Revenue

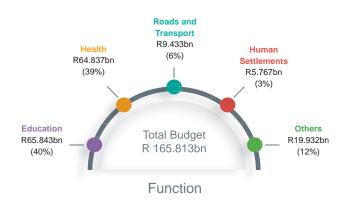


Other revenue consists of fines, penalties and forteits; interest; and financial transaction in assets and liabilities.

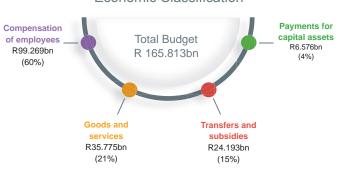
Conditional Grants



Provincial Spending



Economic Classification



Spending on Personnel



Others consist of: Economic Development; Cooperative Governance and Traditional Affairs; Human Settlements; Roads and Transport; Agriculture and Rural Development; Sport, Arts, Culture and Recreation; e-Government; Provincial Treasury and Office of the Premier

Spending on Social Services



Central Hospital Services R22.894bn District Health Services R21.793bn Provincial Hospital Services R12.528bn Health Facilities Management R2.107bn Other R5.514bn





Total Social Services = R 131.146bn

Spending on Infrastructure



Others consist of: Social Development; Sport, Arts, Culture and Recreation; Infrastructure Development and Agriculture and Rural Development.





mproving quality of health care.

Central Corridor R834.6m Eastern Corridor R279.4m

Northern Corridor

R387.2m

Southern Corridor

R162.8m

Western Corridor

R232.9m

Across various Corridors

R92.1m



ng roads and linkage in the

Central Corridor R365.2m

Eastern Corridor

R2.6m

Northern Corridor R314m

Southern Corridor R363.1m

Western Corridor

R9.6m Across various Corridors

R1.739bn

Improving quality of education.

Central Corridor

R265.2m

Eastern Corridor R445.5m

Northern Corridor

R358.2m

Southern Corridor R162m

Western Corridor

R76.5m

Across various Corridors

R1.385bn



Improving quality of household life.

Central Corridor R474.1m **Eastern Corridor** R477.3m

Northern Corridor R142.3m

Southern Corridor

R1.221bn

Western Corridor R1.563bn

Across various Corridors

R947.7bn

Funding for Elevated Priorities



2. Strengthening the battle against crime. vandalism, corruption & lawlessness:

•Crime prevention wardens R955.8m





5. Strengthening the capacity of the state

GGT20

•Brand repositioning R116.5m

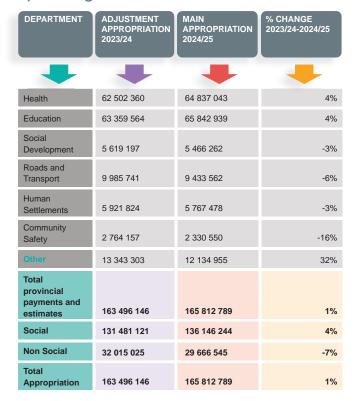
Wellness: Health Information System R284m •Mental Healthcare Services R474.6m Oncology (radiation) Backlog R261m Substance abuse R428m

4.Changing the living conditions in

Townships, Informal Settlements and Hostels (TISH): •Upgrading of informal settlements R927m

•Energy Projects R430.1m •Hostel redevelopment R195m •Bontle ke Botho Programme R22.8m

Where Have We Increased Our Spending?



Other consists of: Economic Development; Cooperative Governance and Traditional Affairs; Infrastructure; Agriculture and Rural Development; Sport, Arts, Culture and Recreation; e-Government; Provincial Treasury and Office of the Premier

Spatial Referencing of the Budget

Figure: Overall infrastructure Investment in relation to GSDF2030 Focus Areas 1 to 5

